

Journal of Advances in Biology & Biotechnology

Volume 27, Issue 11, Page 107-116, 2024; Article no.JABB.125824 ISSN: 2394-1081

The Experience Using of Freeze-Dried Mulberry Leafs' as Composition of Artificial Diet for Feeding Silkworm Caterpillars

Mirzakhodjaev Bakhtiyar Anvarovich ^{a++*}, Mirzakhodjaev Anvar ^{a#}, Tajenova Arzigul Tangatarovna ^{a†} and Radzhabov Ismoil Bahadirovich ^{a†}

^a Scientific Research Institute of Sericulture, Tashkent, Uzbekistan.

Authors' contributions

This work was carried out in collaboration among all authors. Author MBA designed the study, performed the statistical analysis, wrote the protocol, and wrote the first draft of the manuscript. Author MA managed the analyses of the study. Authors TAT and Author RIB managed the literature searches. All authors read and approved the final manuscript.

Article Information

DOI: https://doi.org/10.9734/jabb/2024/v27i111596

Open Peer Review History:

This journal follows the Advanced Open Peer Review policy. Identity of the Reviewers, Editor(s) and additional Reviewers, peer review comments, different versions of the manuscript, comments of the editors, etc are available here: https://www.sdiarticle5.com/review-history/125824

Original Research Article

Received: 21/08/2024 Accepted: 24/10/2024 Published: 31/10/2024

ABSTRACT

Aims: Due to changes in the global climate and the recent increase in spring frosts, which lead to the death of silkworm caterpillars of the first ages due to lack of food, there is an urgent need to find effective and cheap means to replace natural food - mulberry leaf. One of the promising methods is

++ D.Sc. Academic Secretary;

Cite as: Anvarovich, Mirzakhodjaev Bakhtiyar, Mirzakhodjaev Anvar, Tajenova Arzigul Tangatarovna, and Radzhabov Ismoil Bahadirovich. 2024. "The Experience Using of Freeze-Dried Mulberry Leafs' As Composition of Artificial Diet for Feeding Silkworm Caterpillars". Journal of Advances in Biology & Biotechnology 27 (11):107-16. https://doi.org/10.9734/jabb/2024/v27i111596.

[#] Ph.D. Head of the Laboratory of Mechanization;

[†] Doctoral Student;

^{*}Corresponding author: E-mail: mir_bah_66@mail.ru;

the preservation of mulberry leaf. One of the new and progressive methods of preservation is the method of freeze-dried of mulberry leaf, for the basis of artificial diet.

Place and Duration of Study: The experiments were conducted in the laboratory of the Scientific Research Institute of Sericulture in 2024y.

Methodology: After hatching, the caterpillars were fed artificial food based on freeze-dried mulberry leaf, the food was given once a day, the room temperature was 25-26 ° C, humidity 65-70%. When the caterpillars reached the third age, some of the caterpillars of each breed and hybrid were selected and continued to be fed with artificial diet. The remaining caterpillars were transferred to natural leaf feeding according to a generally accepted method.

Results: The drying time of the mulberry leaf in the freeze-dried mode was 14-18 hours, depending on the uniformity of the leaf layer in the chamber. A recipe for artificial diet was created, in which the content of mulberry leaf powder was 72%. All breeds and hybrids equally well received the developed artificial diet. In breeds and hybrids, the viability of caterpillars was 82-100%. And when switching from artificial diet to a natural leaf, the viability of caterpillars was 63-93%.

Conclusion: All breeds and hybrids equally well accepted the developed artificial food based on freeze-dried mulberry leaf. According to the totality of the results shown, the studied breeds and hybrids are promising for feeding them on artificial feed and breeding appropriate lines and breeds from them.

Keywords: Mulberry leaf; silkworm caterpillars; freeze drying; artificial diet.

1. INTRODUCTION

Uzbekistan is a long-standing and significant global producer of cocoons, raw silk, silk goods and products. Currently, Uzbekistan ranks third in the world in harvesting silkworm cocoons and fourth in the world in exporting raw silk and nutcracker products. The intensive growth of cocoon production in the Republic in recent years requires the development of new technologies and high-performance equipment for processing cocoons in order to obtain raw silk that meets all the requirements of world market standards, as well as new directions in science on the use of sericulture products.

Despite the achievements of silkworm scientists in creating new highly productive silkworm breeds, as well as mechanization of the feeding process, this industry remains dependent on natural conditions, various mulberry pests, silkworm diseases, as well as the human factor and is a seasonal production based on the breeding of caterpillars in farmers' households, far from industrial production methods. Due to the changing global climate and the increased spring frosts in recent years, leading to the death of caterpillars of the first ages from lack of feed, there is an urgent need to find effective and cheap means to replace natural food - mulberry leaf during spring frosts and for the transition of sericulture to multiple feeding.

The silkworm is a monophagous insect. It feeds only on mulberry leaves due to the presence of the chemical compound Morin (flavonol) in them (Paudel et al., 2020). The nutritional value of mulberry leaves has a significant impact on the growth and development of caterpillars, as well as on the subsequent curling of cocoons. Nutrition plays a crucial role in enhancing the biological properties of the silkworm. The mulberry leaf provides almost all the nutrients necessary for the growth of the monophagous silkworm. The protein of mulberry leaves, which is the highest quality for the successful production of cocoons, accounts for about 70% of the silk protein produced by the silkworm (Savianeet al., 2014).

The most modern research methods in the field of sericulture include the addition or enrichment of mulberry leaves with various preparations, numerous compounds, including vitamins. minerals, amino acids, soy protein, hormones and plant extracts, when added to mulberry they as additives, leaves improve the characteristics of the cocoon, including the reproductive ability of the silkworm (Manjulaet al., 2014), (Larkina et al., 2022), (Zou et al., 2022). Therefore, one of the promising ways to increase the forage base of sericulture is the conservation and enrichment of mulberry leaves. The main purpose of canning is to protect the product from physico-chemical, autolytic and microbiological decomposition. There are several directions in the technology of food preservation (Elangovan et al., 2013).

Studying them led us to the conclusion that the most promising is the preservation of the leaf in a state of potential (possible) active life after

certain effects (suspended animation) (Chen et al., 2020), (Qin et al., 2020), (Iqbal et al., 2012).

One of the promising ways to strengthen the forage base of sericulture is the preservation and enrichment of natural diets.

In addition to the theoretical aspects, this path opens up a tempting prospect in sericulture of using the organic mass of mulberry leaves collected for autumn leaf fall.

The solution to these problems is possible by creating and using artificial food for silkworms.

The development and creation of artificial feed for silkworms will solve the urgent problem of standardization of the feed ration, insufficient food supply in spring frosts, eliminate the timely distribution of revived caterpillars after incubation to farms, i.e. make the production of cocoons less dependent on natural conditions, from diseases of mulberry and silkworm, as well as reduce the influence of the human factor.

The use of artificial feed will lead to centralized feeding in hatcheries and labor savings, especially important in the spring period, coinciding with field and household work, as well as due to the shortage of working resources of the rural population.

Therefore, the solution of these problems, i.e. the use of artificial diet by centralized feeding, is one of the most relevant areas of domestic sericulture.

The practical significance of the research results lies in the fact that the use of artificial feed will allow us to move to full-scale provision of farms in the republic with healthy and viable silkworm caterpillars. This will significantly increase the productivity and yield of cocoon raw materials and significantly reduce labor costs.

To put a living active organism into suspended animation, it is necessary to dry it. There are two main drying methods - this is the convective method (drying in hot air) and freeze-drying. One of the new and progressive drying methods for sericulture products is the method of freezedrying them in a vacuum.

Convective drying is the most common method of dehydration of vegetable raw materials in order to extend its shelf life. The convective drying method in the traditional version provides for the transfer of heat to the dried raw materials using hot air. During the transfer of thermal energy, moisture is released from the raw material, which is carried away from the installation by a drying agent (Hu et al., 2012).

Freeze drying is the removal of moisture from frozen materials by sublimation of ice, i.e. its direct transition to a vaporous state, bypassing the liquid phase (Zhou et al., 2015).

This research is aimed at choosing the method of drying the main raw material, that is, the mulberry leaf for using it as the main ingredient of artificial diet.

2. MATERIALS AND METHODS

To test the possibility of feeding caterpillars with artificial diet based on freeze-dried mulberry leaf, spring in 2024y. feeding of silkworm caterpillars was carried out in the laboratory of the Scientific Research Institute of Sericulture. To implement the tasks set, samples of 4 silkworm breeds and 2 hybrids were selected: Ipakchi-5, Chingiz, T-1, L-500, Musoffo tola, Gulshan, Ipakchi1×Ipakchi2, in the amount of 500 pieces from the collection of silkworm breeds and laid for incubation according to the generally accepted method.

2.1 Using the Freeze-Drying Method for Mulberry Leaf

For experiments, mulberry leaf's were used, collected before leaf fall in autumn 2023 at the experimental plantation of the mulberry varieties collection of the Institute of Sericulture and freeze-dried.

Based on the analysis of recyclable materials for freeze drying of biological objects, the mode of freeze drying of mulberry leaf's was chosen: prefreezing to $t = -45^{\circ}$ C, then freeze drying at a condenser temperature of $t = +35^{\circ}$ C with a residual vacuum pressure of P = 0.3 mmHg (Yu et al., 2012).

At low temperature sublimation, 7-8% of the absolute moisture content of the leaf is preserved, although it looks very dry and brittle. This leaf is very lyophilic and softens quickly because it has the ability to absorb vapors from the atmosphere.

When the leaf was subjected to supercooling (nitrification) and then sublimation, the cells remained potentially alive.

Such a sheet can be stored for a long time at room temperature in sealed plastic bags. At the

same time, the nutritional properties of such a leaf are only slightly reduced.

The freeze-dried mulberry leaf is ground to a floury state on a high-speed shredder. The required amount of cellulose powder is injected into the mulberry powder and everything is also stirred. The necessary ingredients included in the artificial feed are dissolved in the required volume of distilled water on a magnetic stirrer. The prepared mixture of mulberry leaf and cellulose is poured into a heat-resistant plastic bag and then a solution with ingredients is introduced. All this is mixed to a paste-like homogeneous mass. Then the prepared mixture in the bag is placed in the microwave for 3 minutes, the mixture is removed and after two minutes of exposure it is re-placed in the microwave for 2 minutes. The total heating time is 5 minutes. After cooling, the feed is ready for use

3. RESULTS AND DISCUSSION

3.1 Drying of Mulberry Leaf by Sublimation Method

The drying speed ultimately determines the size of the drying unit, i.e. the number of mulberry leaf layers placed on the shelves, which means its cost, i.e., to a large extent, the cost of the drying process of the material. Depending on the layer, drying lasts from 15 to 25 hours.

During the freeze-drying process, many eutectic plateaus (5-14) are found in the mulberry leaf (depending on the varieties). The last of them occurs at a temperature of about $-40\div42$ °C. This suggests that the freezing of salt groups in the sheet does not occur at the same time.

The averaged drying curves and temperature curves of the mulberry leaf with the resulting eutectic plates shown in Fig. 1. give the most complete description of the freezing process of the leaf.

If drying takes place at temperatures higher than -30 ° C, then such a caterpillar leaf eats worse and does not develop, gradually dying in the second age.

The lower the pre-freezing temperature of the leaf and the faster this process proceeds to the zone of the last plateau (-40-42 $^{\circ}$ C), the higher the biological effect of feeding caterpillars with such a leaf. This fact also indicates that up to -42 $^{\circ}$ C in the mulberry leaf, not all solutions solidify yet.

These changes in the drying curve are related to changes in the drying rate. Depending on the drying conditions and the intensity of heat supply, moisture can evaporate at one rate or another, as a result of which the moisture content of the product will also decrease at different rates. The results of the freeze drying time are shown in Fig. 2.

The graph shows that the leaf reaches the set temperature of -45 degrees after 2-3 hours. then the vacuum pump is turned on and after 2 hours the heating is turned on, then the sheet is evenly dried for 9-12 hours. The total drying time varied and ranged from 15-17 hours. The variation in duration, indicated on the graph by red lines, occurs due to the uneven location of the sheet on the shelves of the sublimation chamber.

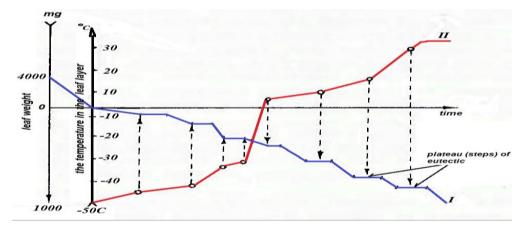


Fig. 1 Averaged drying curves and temperature curves of mulberry leaf with emerging eutectic plates

I is the curve of change in the weight of the leaf; II is the curve of temperature inside the leaf layer



Mirzakhodjaev et al.; J. Adv. Biol. Biotechnol., vol. 27, no. 11, pp. 107-116, 2024; Article no.JABB.125824

Fig. 2. Duration of freeze drying of mulberry leaf

From the graph, you can calculate the drying rate per unit of time using the formula:

$$V = rac{m_{ ext{kg}} - m_{ ext{kc}}}{t}$$
 ,g per minute or hour,

Depending on the sheet layer, the drying rate is \approx 3,5 - 8 mg per hour, and during the falling drying rate is \approx 2,5 - 6,5 g per hour.

After sublimation, the sheet is sealed in plastic bags and stored under normal temperature and humidity conditions.

3.2 Experimental Silkworm Feeding with Artificial Diet

After the revival of the eggs, 500 caterpillars were selected and they began to be fed with the developed artificial diet. The food was given once a day, the room temperature was 25-26 ° C, and the humidity was 65-70%. when the caterpillars reached the third age, some of the caterpillars in the amount of 150 each of the breed and hybrid were selected and continued to be fed on artificial diet. The remaining caterpillars were calculated and transferred to natural leaf feeding generally according to the accepted methodology. The caterpillars continued to be fed once a day on artificial diet. The results of experimental feeding of caterpillars on artificial diet and with the transition to a leaf are shown in Tables 1-2.

Table 1 shows the biological indicators of breeds and hybrids based on the results of feeding, and histogram 3 clearly shows data on the viability of caterpillars in comparison on a leaf and artificial diet.

The analysis of tables and histograms showed the following results; All breeds and hybrids of lonesome have well received the developed artificial food. In the breeds of the Ipakchi-5, Gulshan and the breeding hybrid L-501, the viability of the caterpillars was 100%. And when switching from artificial diet at the third age to a leaf, caterpillars of T-1 hybrids showed the best viability - 93% and Musoffo Tola breeds - 91%. The highest average weight of cocoons during artificial diet feeding was shown by the Musoffo Tola breed and the T-1 hybrid, respectively, 2.2 g and 1.79 g. Also, the Musoffo Tola and Gulshan breeds showed a high shell mass, respectively 440mg and 370mg, and the hybrid L-501 -350mg. During the transition from artificial diet to leaf, the highest average cocoon weight was shown by the Musaffo tola breed - 2.42 g. and the T-1 hybrid- 2.01 g. These same breed and hybrid showed the best shell weight of 500 mg and 460 mg, respectively.

According to the totality of the results shown, the Musafo Tola and Gulshan breeds, as the T-1 and L-500 well as breeding hybrids, are promising for feeding them on artificial feed and breeding the corresponding lines and breeds from them. Despite the fact that these indicators were lower than the control indicators, except for the viability indicator, this most likely indicates that the first generation (F1) was not adapted to artificial diet. Therefore, it is necessary to carry out breeding work.

N⁰	Breeds, hybrids	The beginning of caterpillar feeding		The beginning of cocoon curling		Numb caterp	er of illar pcs		mber of s received	Viability, %		Duration of feeding, days	
		A.D.	leaf	A.D.	leaf	A.D	leaf	A.D	leaf	A.D	leaf	A.D	leaf
1	lpakchi-5	06.05	17.05	02.06	03.06	150	350	150	220	100	63	27	28
2	Ċhingiz	10.05	20.05	03.06	03.06	150	350	138	263	92	75	25	25
3	T-1	06.05	17.05	01.06	03.06	150	350	141	326	94	93	26	28
4	L-501	13.05	22.05	08.06	08.06	150	350	150	245	100	70	26	26
5	Mussafo tola	10.05	19.05	07.06	07.06	150	350	150	319	100	91	28	29
7	lp1xlp2	11.05	19.05	05.06	06.06	150	350	123	214	82	61	25	26
8	Gulshan	07.05	17.05	03.06	03.06	150	350	150	273	100	78	27	27
10	lp1xlp2 (contr.)		11.05		08.06		500		410		82		28

Table 1. Biological indicators of breeds and hybrids

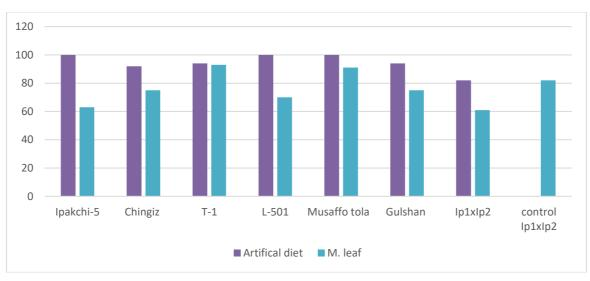


Fig. 3. Histogram of caterpillar viability in comparison on a leaf and artificial feed

N⁰	№ Breeds/hybridsThe average weight of the				Shell weight, g				Cocoon diameter mm				Content of raw silk, %					
	cocoon is g.																	
		A.D. leaf		A.D. leaf		leaf	A.D.			leaf		A.D.		leaf				
		X±S ² x	Cv	X±S ² x	Cv	X±S ² x	Cv	X±S ² x	Cv	X±S ² x	Cv	X±S ² x	Cv	X±S ² x	Cv	X±S ² x	Cv	
1	lpakchi-5	1,43±0,26	18	1,82±0,23	12	0,25±0.04	16	0,41±0,05	12	17,5±1,01	6	18,9±0,23	5	18,0±2,92	16	23.4±3.0	13	
2	Chingiz	1,50±0.26	18	1,35±0,09	7	0,26±0.04	17	0,26±0,09	14	15,4±1,10	6	16,7±1,23	7	17,7±3,2	18	19,7±1.9	9	
3	T-1	1,79±0.32	18	2,01±0,30	15	0,30±0.05	17	0,46±0,05	11	19,3±1,35	7	20,4±1,21	6	17,5±3,4	19	23,3±2,6	11	
4	L-501	1,76±0.33	19	1,75±0,22	13	0,35±0.04	12	0,39±0,05	12	18,7±1,15	6	20,0±0,76	4	18,0±2,3	12	22,8±3,1	13	
5	Mussafo tola	2,20±0.34	15	2,42±0,34	15	0,44±0.04	10	0,50±0,06	12	20,6±1,26	6	20,0±1,14	6	20,3 ± 2,4	12	24,5±3,0	12	
7	lp1xlp2	1,72±0.40	22	1,88±0,40	22	0,30±0.08	21	0,40±0,05	13	18,3±1,42	8	19,2±1,40	7	17,1±2,9	17	21,8±2,8	13	
8	Gulshan	1,78±0.34	19	1,69±0,34	19	0,31±0,06	19	0,39±0,07	17	18,5±1,39	8	18,8±1,46	8	18,0±2,2	12	23,9±3,5	14	
10	lp1xlp2 (contr.)			1,67±0,36	22			0,36±0,07	19			18,1 ± 2,2	12			22,3±2,9	13	

Table 2. Technological indicators of cocoons

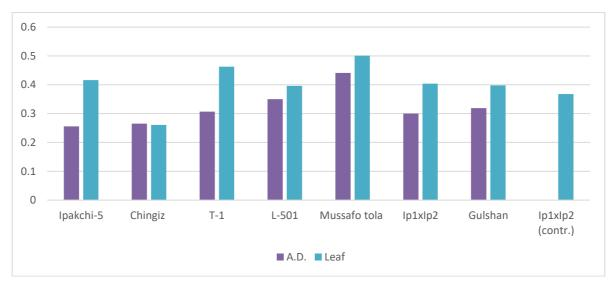
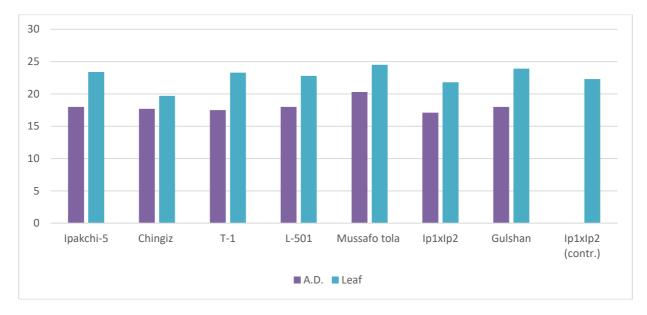


Fig. 4. Comparative indicators of the cocoons obtained by weight



Mirzakhodjaev et al.; J. Adv. Biol. Biotechnol., vol. 27, no. 11, pp. 107-116, 2024; Article no.JABB.125824

Fig. 5. Comparative indicators of the cocoons obtained by content of raw silk

Studies have shown that several productive silkworm breeds, which initially reacted poorly to artificial diet, gradually adapted to it through breeding from generation to generation. (Trivedy et al.,2001), (Trivedy et al., 2014). Five multi- and six bivoltine strains were created, which readily accepted an artificial diet and demonstrated favorable economic characteristics comparable to those of their counterparts grown on mulberry leaves. They also conducted tests on hybrids, and in connection with the confirmed resistance of the silkworm to breeding with artificial nutrition, they proposed to make diets with different contents of dried mulberry leaves (Avramova and Grekov, 2013).

4. CONCLUSION

- 1. The freeze-drying mode was selected, the drying time in this mode was 14-18 hours, depending on the uniformity of the mulberry leaf layer.
- A recipe for artificial diet was created, in which the content of mulberry leaf powder was 72%.
- All breeds and hybrids equally well received the developed artificial diet. In breeds and hybrids, the viability of caterpillars was 82-100%. And when switching from artificial diet at the third age to a leaf, the viability of caterpillars was 63-93%.
- 4. According to the totality of the results shown, the Musafo Tola and Gulshan breeds, as well as the T-1 and L-500 breeding hybrids, are promising for feeding them on artificial diet and breeding the corresponding lines and breeds from them.

DISCLAIMER (ARTIFICIAL INTELLIGENCE)

Author(s) hereby declare that NO generative Al technologies such as Large Language Models (ChatGPT, COPILOT, etc.) and text-to-image generators have been used during the writing or editing of this manuscript.

COMPETING INTERESTS

Authors have declared that no competing interests exist.

REFERENCES

Avramova, K., & Grekov, D. (2013). Effect of artificial diet on the basic biological and technological parameters of some Bulgarian hybrids of mulberry silkworm (*Bombyx mori* L.). *Agricultural Sciences*, *5*(14), 259-262.

- Chen, J., Lu, Z., Li, M., Mao, T., Wang, H., Li, F., Sun, H., Dai, M., Ye, W., & Li, B. (2020). The mechanism of sublethal chlorantraniliprole exposure causing silkworm pupation metamorphosis defects. *Pest Management Science,* 76, 2838-2845.
- Elangovan, V., Kumar, H., Priya, Y. S., & Kumar, M. (2013). Effect of different mulberry varieties and seasons on growth and economic traits of bivoltine silkworm (*Bombyx mori*). Journal of Entomology, 10(3), 147-155.
- Hu, X. Q., Jiang, L., Zhang, J.-G., Deng, W., Wang, H.-L., & Wei, Z.-J. (2013). Quantitative determination of 1deoxynojirimycin in mulberry leaves from 132 varieties. *Industrial Crops and Products, 49*, 782-784.
- Iqbal, S., Younas, U., Chan, K. W., Sarfraz, R. A., & Uddin, M. K. (2012). Proximate composition and antioxidant potential of leaves from three varieties of mulberry (*Morus* sp.): A comparative study. *International Journal of Molecular Sciences*, 13(6), 6651-6664.
- Larkina, E. A., Mirzakhodjaev, B. A., Daniyarov, U. T., & Radzhabov, I. B. (2022). The use of parthenogenetic clones to create highly heterogeneous hybrids of the silkworm (*Bombyx mori* L.). J Asian Research Journal of Agriculture, 15(4), 227-237.
- Manjula, S., Sabhanayakam, S., Mathivanan, V., & Saravanan, N. (2011). Studies on the nutritional supplement of mulberry leaves with cowpeas (*Vigna unguiculata*) to the silk worm *Bombyx mori* L. (Lepidoptera: Bombycidae) upon the activities of midgut digestive enzymes. *International Journal of Nutrition, Pharmacology, Neurological Diseases, 1*(2), 157-162.
- Paudel, A., Panthee, S., Hamamoto, H., & Sekimizu, K. (2020). A simple artificial diet available for research of silkworm disease models. *Drug Discoveries & Therapeutics*, *14*(4), 177-180.
- Qin, D., Wang, G., Dong, Z., Xia, Q., & Zhao, P. (2020). Comparative fecal metabolomes of silkworms being fed mulberry leaf and artificial diet. *Insects*, *11*, 851.
- Saviane, A., Toso, L., Righi, C., Pavanello, C., Crivellaro, V., & Cappellozza, S. (2014). Rearing of monovoltine strains of *Bombyx mori* by alternating artificial diet and

mulberry leaf accelerates selection for higher food conversion efficiency and silk productivity. *Bulletin of Insectology, 67*(2), 167-174.

- Trivedy, K., Mal Reddy, N., Premalatha, V., Ramesh, M., Nair, K. S., Nirmal, S. K., Basavaraja, H. K., Kariappa, B. K., Jayaswal, K. P., & Datta, R. K. (2001). Development of silkworm breeds for rearing on semisynthetic diet and evaluation of their hybrids. In Nutritional Management and Quality Improvement in Sericulture, Proceedings of the National Seminar on Mulberry Sericulture Research India 428–433). KSSRDI, in (pp. Bangalore.
- Trivedy, K., Nair, K. S., Ramesh, M., Nisha, G., & Nirmal, S. K. (2003). New semi-synthetic diet "Nutrid" – A technology for rearing young instar silkworm in India. *Indian Journal of Sericulture, 42*, 158-161.

- Yu, Y., Li, H., Zhang, B., Wang, J., Shi, X., Huang, J., Yang, J., Zhang, Y., & Deng, Z. (2018). Nutritional and functional components of mulberry leaves from different varieties: Evaluation of their potential as food materials. *International Journal of Food Properties*, 21, 1495-1507.
- Zhou, L., Li, H., Hao, F., Li, N., Liu, X., Wang, G., Wang, Y., & Tang, H. (2015). Developmental changes for the hemolymph metabolome of silkworm (*Bombyx mori* L.). Journal of Proteome Research, 14(5), 2331-2347.
- Zou, Y., Liao, S., Shen, W., Liu, F., Tang, C., Chen, C.-Y. O., & Sun, Y. (2012). Phenolics and antioxidant activity of mulberry leaves depend on cultivar and harvest month in Southern China. International Journal of Molecular Sciences, 13(12), 16544-16553.

Disclaimer/Publisher's Note: The statements, opinions and data contained in all publications are solely those of the individual author(s) and contributor(s) and not of the publisher and/or the editor(s). This publisher and/or the editor(s) disclaim responsibility for any injury to people or property resulting from any ideas, methods, instructions or products referred to in the content.

© Copyright (2024): Author(s). The licensee is the journal publisher. This is an Open Access article distributed under the terms of the Creative Commons Attribution License (http://creativecommons.org/licenses/by/4.0), which permits unrestricted use, distribution, and reproduction in any medium, provided the original work is properly cited.

Peer-review history: The peer review history for this paper can be accessed here: https://www.sdiarticle5.com/review-history/125824