

Asian Journal of Agricultural Extension, Economics & Sociology

Volume 42, Issue 10, Page 130-137, 2024; Article no.AJAEES.123644 ISSN: 2320-7027

Structural Changes in Haryana Agriculture

Mafi a*, D.P. Malik a, Rimpi b and Naseeb Choudhary a

^a Department of Agricultural Economics, CCS HAU, Hisar, Haryana, India. ^b Department of Horticulture, CCSU, Meerut, UP, India.

Authors' contributions

This work was carried out in collaboration among all authors. All authors read and approved the final manuscript.

Article Information

DOI: https://doi.org/10.9734/ajaees/2024/v42i102568

Open Peer Review History:

This journal follows the Advanced Open Peer Review policy. Identity of the Reviewers, Editor(s) and additional Reviewers, peer review comments, different versions of the manuscript, comments of the editors, etc are available here:

https://www.sdiarticle5.com/review-history/123644

Received: 15/07/2024 Accepted: 17/09/2024 Published: 24/09/2024

Original Research Article

ABSTRACT

The present investigation was carried out for Haryana state for the period 1970-2021. Economic growth has been defined as a structural transformation process in which the contribution of industry and services sectors increased and agriculture's relative proportion of national production decreased. Statistical averages, percentages and CAGRs, were computed. Sectoral labor shares, capital formation, and sectoral output composition are the chosen metrics to evaluate structural change in the state. Agricultural performance was evaluated using key indicators of development, such as crop yields, cropping intensity, irrigation intensity, tractor density, and fertilizer consumption. Although Haryana is primarily an agricultural state, it has also seen significant growth in the industrial and service sectors. The main conclusions indicate that Haryana's structural changes align with those of India's national economy. However, the agricultural sector requires greater focus from policymakers to encourage the adoption of new farming innovations.

*Corresponding author: E-mail: maphichoudhary373@gmail.com;

Cite as: Mafi, D.P. Malik, Rimpi, and Naseeb Choudhary. 2024. "Structural Changes in Haryana Agriculture". Asian Journal of Agricultural Extension, Economics & Sociology 42 (10):130-37. https://doi.org/10.9734/ajaees/2024/v42i102568.

Keywords: Structural change; agriculture; Haryana economy; structural changes; capital formation; national output.

1. INTRODUCTION

Structural change indicates qualitative transformation and evolution of the economic usually marked by technological systems. organizational progress and changes. Technological factors, knowledge and institutions are all elements that contribute to the process of structural change. The process of combining economic growth with shifting the relative contributions of various sectors to the GDP and labor force is known as structural change [1-4]. It proceeds in the order of agriculture to industry to services. The nations must change their laborintensive industrial sectors from agriculture, which has low labor productivity, to industries with high labor productivity [5-9]. A higher share of domestic revenue originating from agricultural characteristic sector is underdeveloped economies. As these economies industrial sector's contribution increases, while the agricultural sector's share decreases. With further development, services sector expands. These shifts in structural composition and sectoral shares influence both employment and domestic output. As structural transformation and economic development progress, the relative importance of agriculture diminishes, while the shares of the secondary and tertiary sectors rise. This shift often leads to an undervaluation of agriculture's role in economic development [10-12]. Despite being primarily agrarian, Haryana's economy has progressed in both industrial and agricultural sectors [13-17]. The present paper is an attempt to comprehend the structural change and performance of agriculture in Harvana. The present study is divided into following sections: Section 1 Introduction Section 2 Methodology of research. Section 3 presents results and discussions. Section 4 mentions the conclusions and suggestions.

2. METHODOLOGY

It is generally accepted that structural change is closely linked to economic growth, with the share of agriculture declining as development progresses, while the industrial and service sectors expand. This study aims to determine whether this pattern is present in Haryana's economy. Key indicators of structural change include labor distribution across sectors, capital formation, and sectoral output composition. The

effectiveness of agriculture is evaluated using indicators of agricultural development, such as crop yield, cropping intensity, irrigation intensity, tractor density, and fertilizer consumption. Data from published sources like Economic Survey and Statistical Abstract of Haryana were collated for last five decades (1970-2020). Statistical average, percentage, growth rate and compound annual growth rate (CAGR) were worked out.

2.1 Profile of Haryana

Haryana, part of the north Indian plains, is characterized by Shivalik foothills in the north and Aravalis in the south, with an elevation ranging from 200 to 300 meters bordering Punjab, Himachal Pradesh, Uttar Pradesh, Raiasthan. The climate features three main seasons i.e. summer, monsoon, and winter with temperatures varying from -2°C in winter to 49°C in summer, and rainfall ranging from 300 mm to 1000 mm annually. The state has a reported area of 37.58 lakh ha, with 95.20 percent as net sown area. Its fertile alluvial soil supports crops like rice, wheat, cotton, pearl-millet, mustard and sugarcane, though pockets of saline and alkaline soils exist. Small and medium land holdings dominate with 65.30% of total holdings. Mechanization and use of modern inputs like fertilizers and high-yield seeds have greatly augmented since the introduction of Green Revolution in the state. Irrigation area covers 80.45% of net sown area, with tube wells and canals as primary sources. Forest cover has lessened significantly to 0.73% of total Livestock geographical area. farming prominent with large number of murrah buffalo having milk production of 105.14 lakh tonnes in 2020-21 with extensive animal care and treatment units.

3. RESULTS AND DISCUSSION

Agriculture sector contributed 60 per cent of total economy in 1970-71, gradually declining to 17.71 per cent in 2020-21 while contribution of industry sector inclined from 21 per cent to 31.29 per cent in same period [18]. The share of service sector amplified manifold from 19 per cent in seventies to 51 percent in 2020-21 indicating more than two and half times. Compound Annual Growth Rates (CAGR) of these sectors in last thirty years (1990-2021) showed varying growth trajectories [19,20,21]. This shift reflects Haryana's economic

diversification and development, with growth in industry and services driven by factors such as policy reforms, infrastructure development, and increased investment.

3.1 Status of Gross State Domestic Product in Haryana

The gross state domestic product (GSDP) at current prices increased from 1.00 thousand crores in 1970-71 to 758.51 thousand crores in 2020-21. Agriculture GSDP declined from 60 per cent in 1970-71 to 17.71 per cent in 2020-21 at current prices. CAGR for GSDP at constant prices was 13.89 per cent (1990-2021), indicating robust economic growth due to industrialization and expansion of information technology (IT) sector.

3.2 Status of Rural and Urban Population in Haryana

Haryana's population increased from 100.36 lakh in 1971 to 253.51 lakh in 2011. Rural population decreased from 82.33 per cent in 1971 to 65.12

per cent in 2011 while urban population touched to 34.88 per cent of total population in 2011 owing to migration of labour from other states particularly in NCR of Haryana. Literacy rate in Haryana improved from 35.70 per cent in 1971 to 69.30 per cent in 2011 indicating doubling of literacy in last fifty years as result of opening of large number of educational institutions and motivational of girl education in the state. Rural literacy increased from 15.25 per cent in 1971 to 101.58 per cent in 2011 [22,23]. Urban literacy increased from 11.74 per cent in 1971 to 64.40 per cent in 2011.

3.3 Status of Gross Fixed Capital Formation in Haryana

Gross fixed capital formation in Haryana increased from 0.85 thousand crores (1970-71) to 104.86 thousand crores (2020-21). CAGR at current prices was 15.53 per cent (1990-2021), indicating robust capital investment. This happened with establishment of industrial hubs, IT companies, residential areas etc in the state.

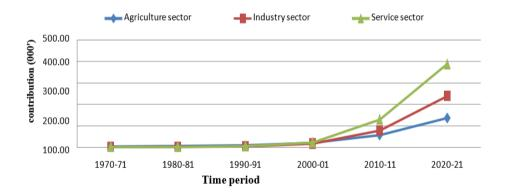


Fig. 1. Economic diversification and development in different sectors

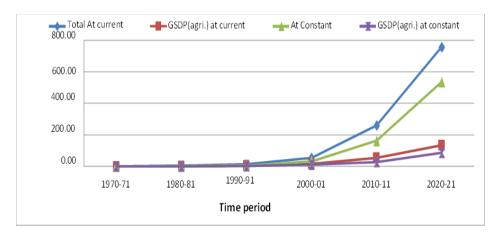


Fig. 2. Status of gross state domestic product in Haryana 1970-2021

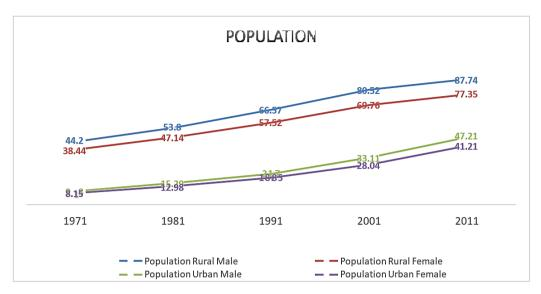


Fig. 3. Status of rural and urban population in Haryana

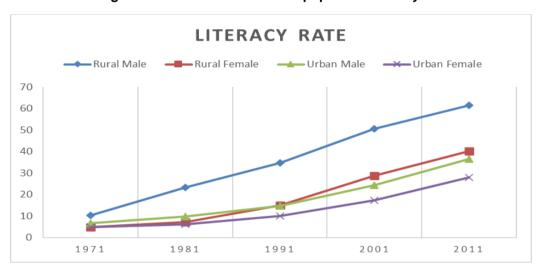


Fig. 4. Status of literacy rate in India and Haryana

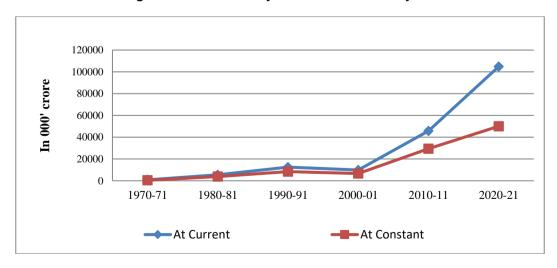


Fig. 5. Status of gross fixed capital formation in Haryana: 1970-2021

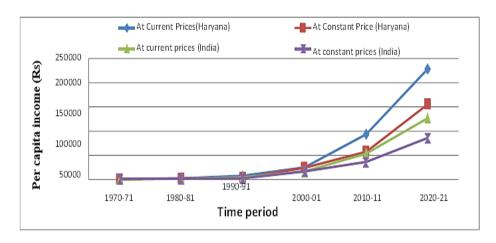
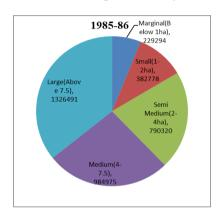


Fig. 6. Per capita income in Haryana and India: 1970-21



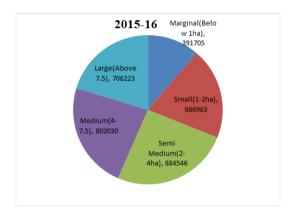


Fig. 7. Status of holdings under different categories of farm in Haryana

3.4 Status of Per Capita Income in Haryana

Per capita income in Haryana augmented greatly from Rs 877 (1970) to Rs 2.29 lakh (2020) in last five decades indicating around 12% average CAGR (at current prices) in various decades. The increase in per capita income was reflected due to increase in farm productivity, increased wages of industrial labour, expansion of industry and service sector resulting manifold increase revenue of the state.

3.5 Status of Holdings under Different Categories of Farms in Haryana

Distribution of operational holdings shifted over the years, with share of marginal holdings (<1.0 ha) of 51.27 per cent in 2015-16. The number of medium (4-7.5 ha) and large holdings (>7.5 ha) reduced drastically over the period due to fragmentation of land holdings and diversion towards non-agriculture purposes and it reached to 14.94 per cent in 2015-16 from 22.20 percent in 1985-86.

3.6 Occupational Distribution of the Workforce in Haryana

The primary sector involves extracting natural resources, the secondary sector focuses on manufacturing goods, and the tertiary sector provides services. As economies grow, they typically shift from primary to tertiary sector dominance. Primary sector dominated (66.65%) for employment of workforce in seventies in the state however this pattern changes up to 2011 and tertiary sector became the largest employer (52.10%). The significant growth in secondary and tertiary sectors over the decades also witnessed. Although the agriculture sector's proportion of all jobs has been decreasing over time, the majority of people are still employed in this low-productivity industry (Choudhary et al., 2022; Kumar et al, 2023; Gautam et al. 2024). However, as shown, the manufacturing sector's percentage of total employment has stayed essentially unchanged, while the services sector's share has been growing quickly [24], (Jaipal et al. 2023; Kalla et al. 2023; Sanitha and Singla, 2016,) [25].

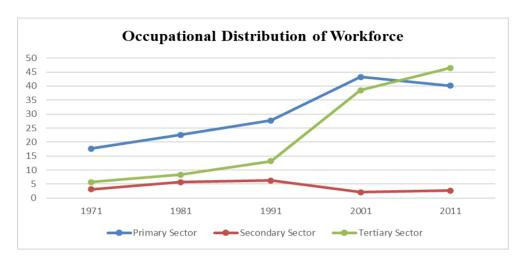


Fig. 8. Occupational distribution of workforce in Haryana: 1970-2011

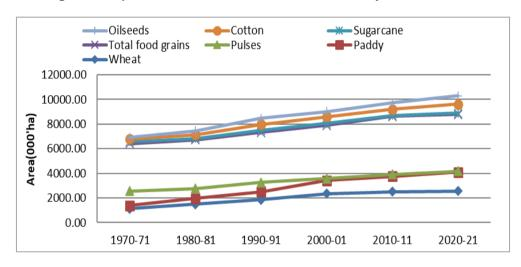


Fig. 9. Area coverage under different categories of farm in Haryana

3.7 Status of Area Coverage under Major Crops in Haryana

The cultivation of fine cereals like wheat and paddy significantly has years. while increased over the the cultivation of pulses and coarse cereals. except pearl millet. has declined. Land profitable previously used for less crops such as pulses, barley, maize, and jowar has shifted to more lucrative crops like wheat, paddy, cotton, sugarcane, and mustard. This shift is attributed to the expansion of irrigation facilities, improved market infrastructure, and active government participation in procurement. The growth compound annual rate (CAGR) for major crops shows positive growth for wheat (1.71%), paddy (3.46%), and total food grains (0.01%) during the period from 1970 to 2021.

4. CONCLUSIONS

The study concluded that GSDP of state showed a substantial increase over years. The number of literate people in Haryana increased significantly from 26.99 lakh to 165.98 lakh in fifty years indicating six times. Per capita income revealed a significant upsurge from Rs 877 to Rs 2.29 lakh. The share of marginal and small farmers increased from 56.92 to 71.33 percent in last thirty years due to fragmentation of land holding and diverted of land towards non-agricultural purposes. The employment of work force in agriculture dropped by 44.96 percent over the period. The forest area as well as net sown area reduced while total cropped area improved due to expanded irrigation infrastructure. Area under wheat and paddy showed manifold increase as result of area diversion from less remunerative crops.

DISCLAIMER (ARTIFICIAL INTELLIGENCE)

Author(s) hereby declares that no generative Al technologies such as Large Language Models (ChatGPT, COPILOT, etc) and text-to-image generators have been used during writing or editing of this manuscript.

COMPETING INTERESTS

Authors have declared that no competing interests exist.

REFERENCES

- 1. Kuznets S. Economic growth of nations: Total output and production structure. Harvard University Press; 1971.
- 2. Kuznetsov N, Iurkova M, Shibaykin V, Novikova N, Sadovnikova E. Interaction and influence of investment process stimulating factors in agriculture on the main trends in the development of the agricultural sector in Russia. Economic Journal-XXI. 2016;158):26-31.
- 3. Lewis EB. Some aspects of position pseudo allelism. The American Naturalist. 1955;89(845):73-89.
- 4. McMillan MS, Rodrik D. Globalization, structural change and productivity growth (No. w17143). National Bureau of Economic Research. 2011;72(5):893-904.
- 5. Aggarwal A, Adhana D, Yadav J. Progressive Haryana: A study of economic growth and prospects. Pramana Research Journal. 2019;9(4):1067-1083.
- 6. Aggarwal PK, Moudgil A. Structural change and growth of agriculture in Haryana. International Journal of Applied Research. 2015;1(13):133-139.
- 7. Boora G, Bishnoi NK. Economic growth and structural change-analysis for the state of Haryana, 1993-94 TO 2017-18. International Journal of Management (IJM). 2020;11(11):823-838.
- 8. Caruso D, Greblikaitė J. The performance indicators of agricultural holdings: comparison between Lithuania and Italy. Management Theory & Studies for Rural Business & Infrastructure Development. 2018;40(1):7-15.
- Choudhary N, Kumar V, Kumar S. Economic study of PM-KISAN scheme in North India. In Dr. Ram Niwas, Dr. Sarita Rani, Dr. Vikash Siwach, Dr. Vinay Kumar, Dr. Megha Goyal (Eds.), National Conference on Mathematical Sciences for

- Applied and Agricultural Research Souvenir, 2022;59-60.
- Kalla PN, Khadda BS, Rajveer Dinesh, Singh S, Choudhary N, Sharma SL et al. National conference on millets: Magical crops for nutritional sustainability Souvenir/Abstract Book. Vivekanandha International Book Publisher; 2023. ISBN No.: 978-81-962982-7-2.
- Kumar R, Jhajharia AK, Kumar R, Kumar S, Shubham. Attitude of registered farmers and traders toward e-NAM. Indian Research Journal of Extension Education. 2023;23(1):55-58.
- 12. Kumar R, Jhajharia AK, Rohila AK, Rajpurohit TS, Shubham Kumar S, Choudhary N. Awareness and challenges faced by farmers in marketing agricultural produce through the e-National Agriculture Market (e-NAM). Asian Journal of Agricultural Extension, Economics & Sociology. 2024;42(6):276-283.
- 13. Rostow WW. The five stages of growth--A Summary. 1960;4-16.
- 14. Sanitha VP, Singla N. Structural transformations in Kerala" s economy: Is there any role of agriculture sector. Journal of Regional Development and Planning. 2016;5(2):45-58.
- Sethi AS, Kaur S. Growth and structural changes in employment during postreforms period in India: Evidence from different rounds of NSS. Journal of Economic Policy and Research. 2015; 10(2):21-48.
- Singariya MR. Links between structural changes and economic growth in India. Asian Online Journal Publishing Group. 2014;1(1):1-9.
- Singh H, Rajveer Jakhar RS, Choudhary RC, Bijarnia SL, Garg DK, Sharma K et al. National conference on challenges and opportunities of natural farming 2023 Souvenir/Abstract Book. Vivekanandha International Book Publisher; 2023. ISBN No.: 978-81-966569-0-4.
- Choudhary N, Papang JS, Rajveer. Status and Prospects of Coarse Cereals in Rajasthan. In Kalla DPN, Khadda BS, Rajveer Dinesh, Singh S, Choudhary N, Sharma SL et al, Souvenir/Abstract Book National Conference on Millets: Magical Crops for Nutritional Sustainability (pp. 61). Vivekanandha International Book Publisher; 2023. ISBN No.: 978-81-962982-7-2.

- Clark JM. Toward a concept of workable competition. The American Economic Review. 1940;241-256.
- 20. Fisher RA. 174: An examination of the different possible solutions of a problem in incomplete blocks; 1940.
- 21. Gautam R, Sangwan B. A geographical analysis of changing cropping pattern in Haryana. Turkish Online Journal of Qualitative Inquiry. 2021;12(9): 301.
- 22. Gautam US, Burman RR, Jha SK, Arora A, Marwaha S, Pal S, Choudhary N. Empowering farmers A comprehensive guide to KVK Portal of ICAR. Indian Farming. 2024;74(3):09-12.
- 23. Goel, M. (2019). Growth and structural changes in the economy of Haryana. Int. j.

- of Social Science and Economic Research. 2024;4(5):3354-3367.
- 24. Jaipal Choudhary N, Kumar R, Shubham Sandesh, Rajpurohit TS, Singh A. To assess knowledge level of farmers regarding improved cotton cultivation practices. International Journal of Agriculture Extension and Social Development. 2024;7(SP-Issue 8):160-162.
- Jaipal Meena NR, Rajveer Singh S, Choudhary N. Study of socio-economic status of cotton growers in Sriganganagar District of Rajasthan. International Journal of Statistics and Applied Mathematics. 2023;SP-8(4):583-585. ISSN: 2456-1452

Disclaimer/Publisher's Note: The statements, opinions and data contained in all publications are solely those of the individual author(s) and contributor(s) and not of the publisher and/or the editor(s). This publisher and/or the editor(s) disclaim responsibility for any injury to people or property resulting from any ideas, methods, instructions or products referred to in the content.

© Copyright (2024): Author(s). The licensee is the journal publisher. This is an Open Access article distributed under the terms of the Creative Commons Attribution License (http://creativecommons.org/licenses/by/4.0), which permits unrestricted use, distribution, and reproduction in any medium, provided the original work is properly cited.

Peer-review history:
The peer review history for this paper can be accessed here:
https://www.sdiarticle5.com/review-history/123644